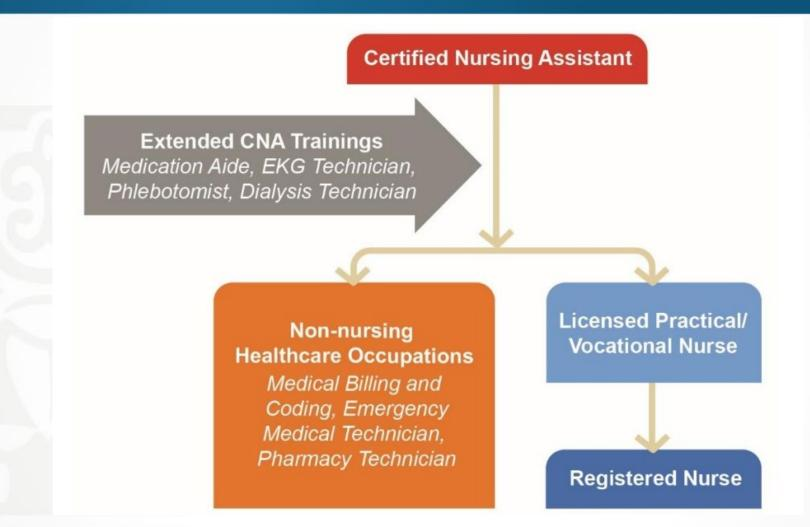
The views expressed are those of the presenter(s) and do not necessarily reflect the views of the Federal Reserve Bank of Atlanta or the Federal Reserve System. Benefits Cliffs and Career Choice: Understanding the Financial Incentives for Career Advancement

Alex Ruder

AASD/NASTA 2019 Annual Educational Conference

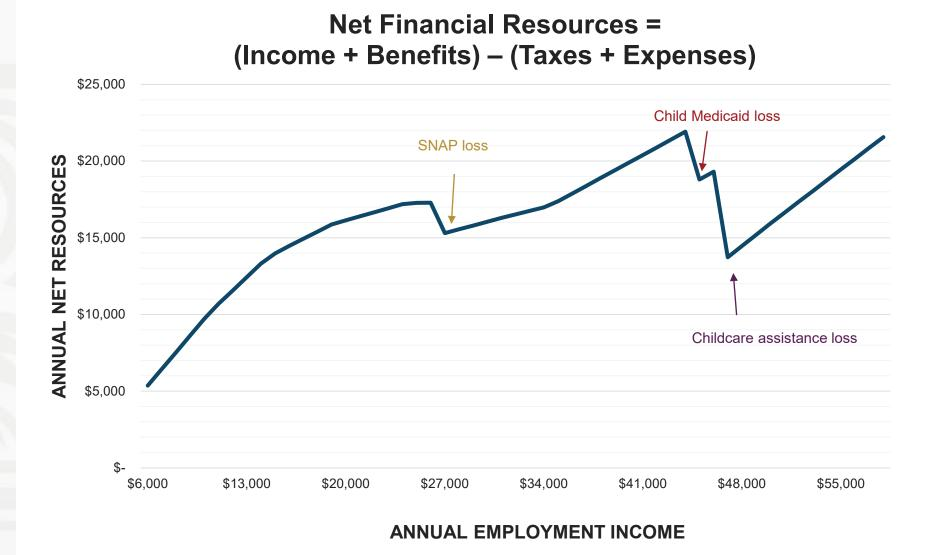
August 26, 2019

#### The Healthcare Services Career Pathway



Source: Loprest and Sick (2018), "Career Prospects for Certified Nursing Assistants: Insights for Training Programs and Policymakers from the Health Profession Opportunity Grants (HPOG) Program", report to Office of Planning, Research, and Evaluation, Administration for Children and Families, U.S. Department of Health and Human Services.

#### **Benefits Cliffs: A Basic Introduction**



#### A Specific Case: Meet Leia



Leia is a 25 year old single mother of two children, ages 4 and 6, living in Meridian, MS

She works full-time earning about \$8 an hour

As a low-income working mother, Leia receives public benefits and tax credits that are necessary to support herself and her family: food stamps, Medicaid for her children, Affordable Care Act subsidies, housing vouchers, childcare subsidies, the Child Tax Credit, and the Earned Income Tax Credit.

#### A Specific Case: Meet Leia

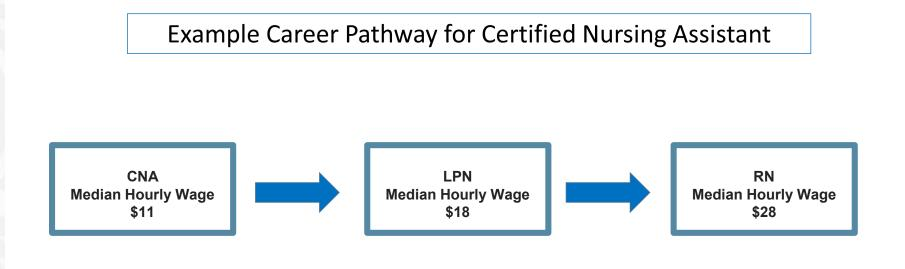


Leia has decided to become a Certified Nursing Assistant (CNA).

Her question: should she continue up the pathway to the Licensed Practical Nurse (LPN) or the Registered Nurse (RN)?

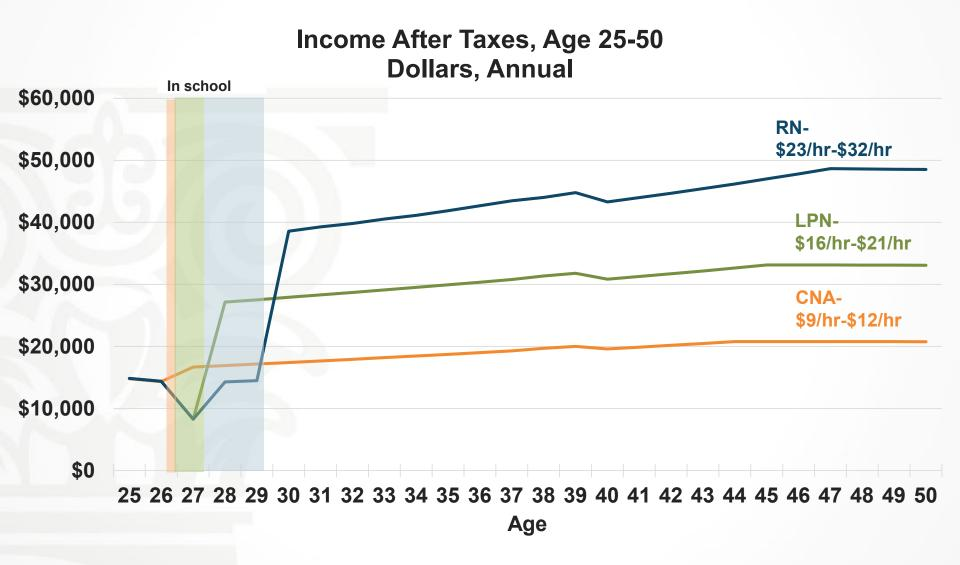
#### **The Healthcare Services Career Pathway**

A typical career guide shows a clear financial benefit to career advancement:

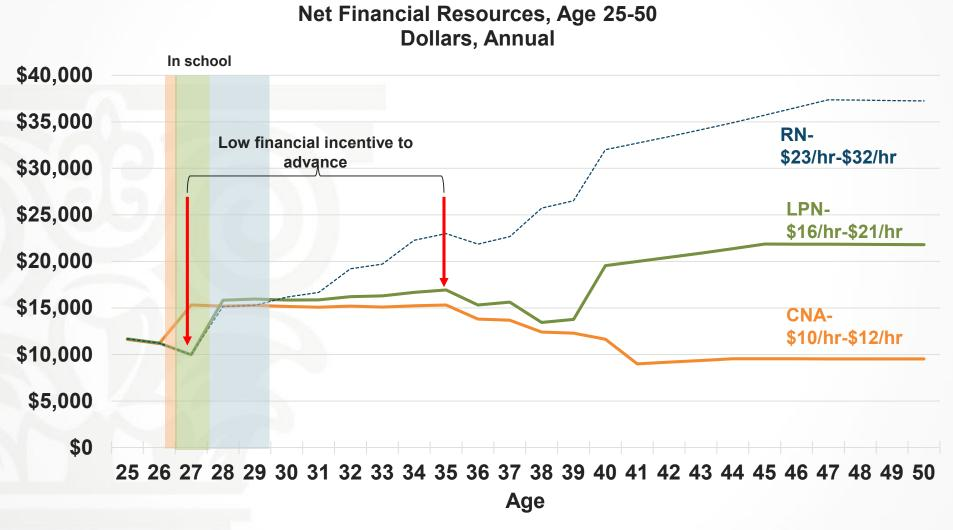


Source: 2018 Bureau of Labor Statistics Occupational Employment Statistics

## **Income from Employment**



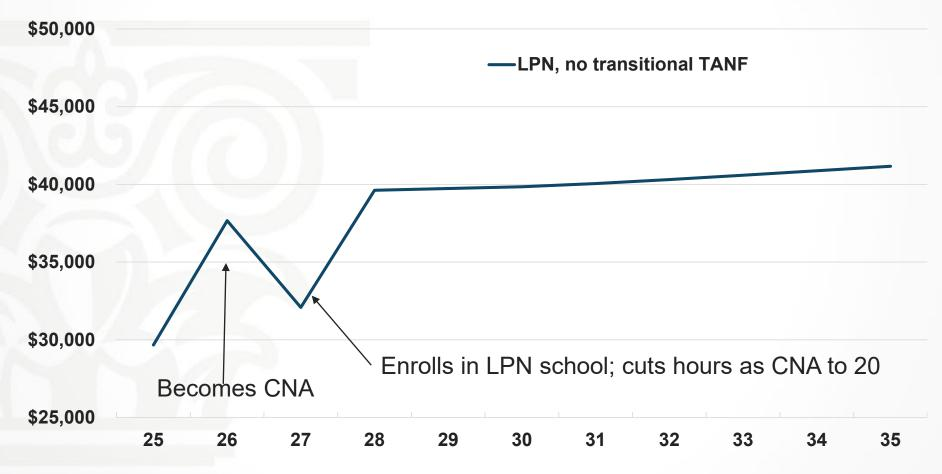
#### **Net Financial Resources**



Note: Net financial resources = (Income + Benefits) – (Taxes + Expenses)

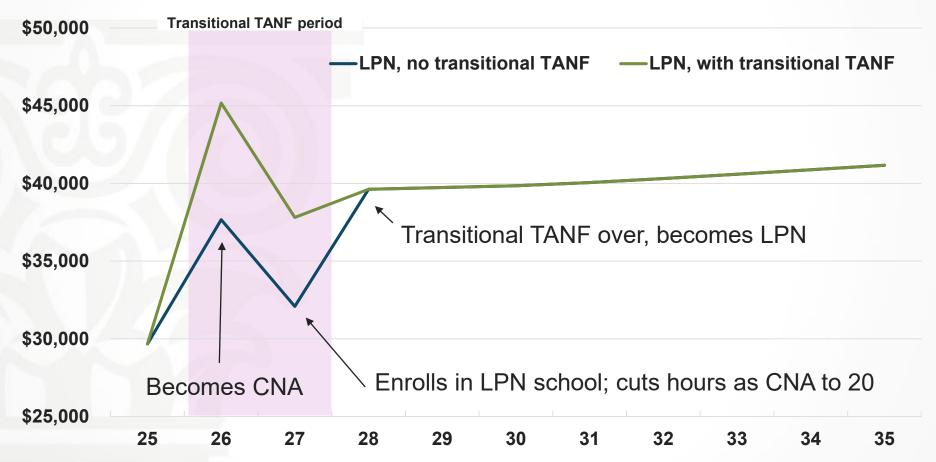
- 1. How can alignment of TANF, SNAP E&T, and WIOA increase career advancement incentives and mitigate benefit cliffs?
- 2. "Asset Mapping" of Programs:
  - Transitional TANF supports (childcare and transportation)
  - SNAP E&T (transportation)
  - WIOA supports while in training

After Tax Income + Benefits, without Transitional TANF Supports Dollars, Annual

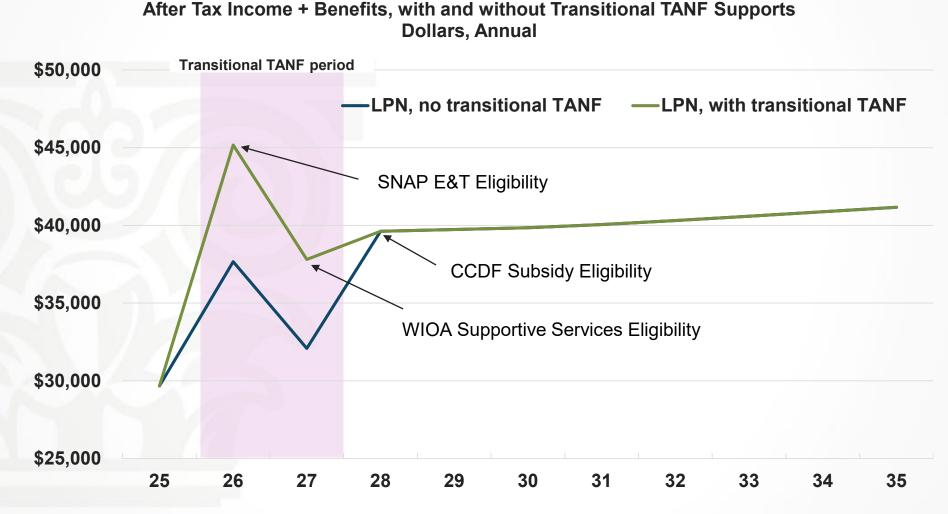


The impact of transitional TANF supports

After Tax Income + Benefits, with and without Transitional TANF Supports Dollars, Annual



Asset mapping with transitional TANF supports, SNAP E&T, CCDF, and WIOA supportive services



Note: arrows indicate points at which additional funding from SNAP E&T, CCDF childcare subsidies, and WIOA supportive services could provide additional financial support.

#### **Applications of Research**

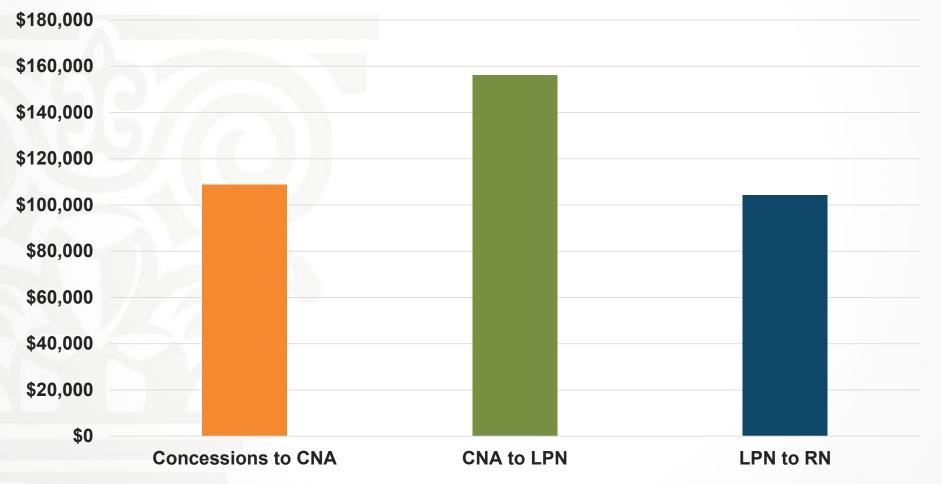
- Help policymakers and caseworkers align programs to support career advancement
- Simulate different policy responses to "benefits cliffs"
  - Example: different uses of TANF supports and SNAP E&T funds
- Calculate quantities of interest:
  - Financial incentives for career advancement
  - Net public savings to government for career advancement



## Alex Ruder Alexander.Ruder@atl.frb.org

#### Gains to the Taxpayer from Career Advancement

Net Public Savings from Skill Acquisition Net present value

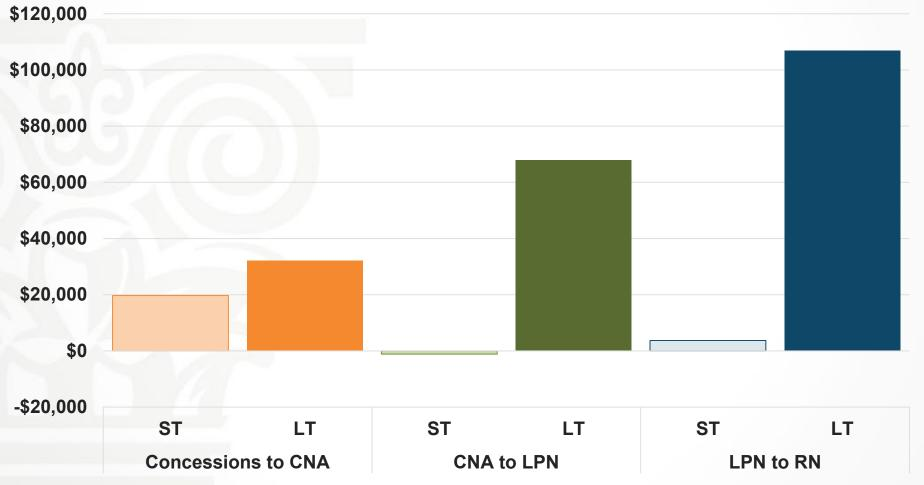


Note: Net public savings is the difference in net taxes (lifetime taxes received minus lifetime benefits paid) with each career

# **Supplemental Slides**

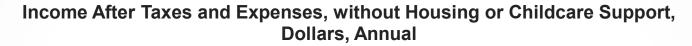
#### Summarizing the Incentives for Career Advancement

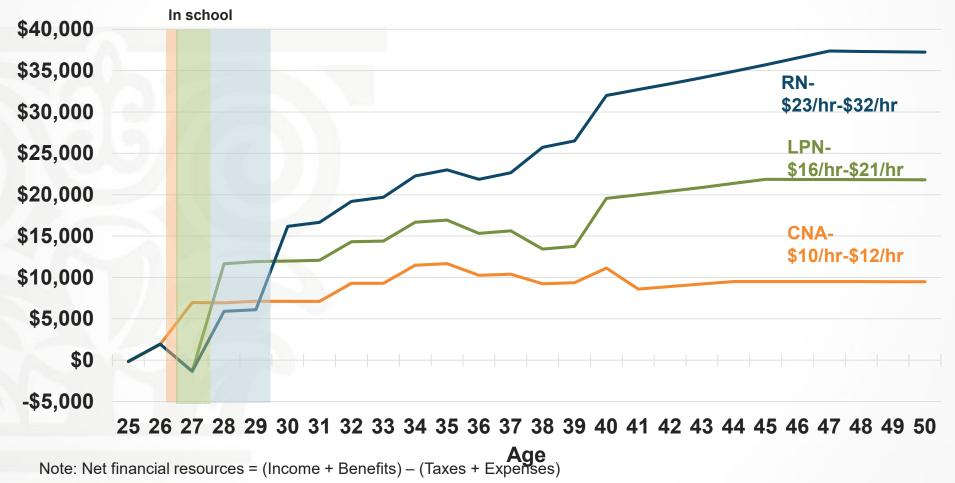
Net Benefit of Skill Acquisition to Leia: Short-Term Versus Long-Term Net present value



Note: "Net benefit to skill acquisition" is difference in net with each career transition. ST= ages 25-33 and LT= lifetime.

#### Net Financial Resources, if Not Receiving Childcare or Housing Supports

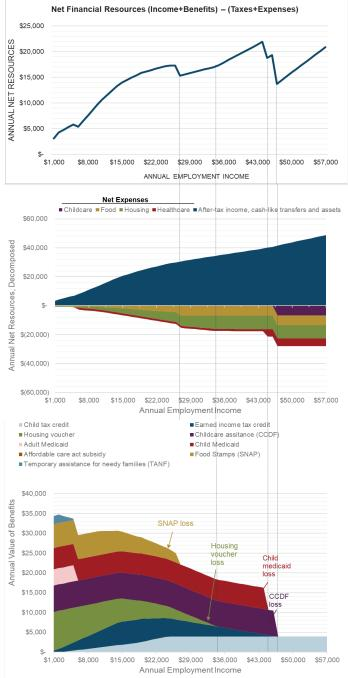




# Unemployed to CNA, with and without Childcare Support Under Transitional TANF

After Tax Income+Benefits, with and without Transitional TANF Supports Dollars, Annual

\$50,000	Trans	sitional 1	ANF perio	od							
\$45,000				—CNA,	no trans	sitional T	ANF -	—CNA,	with tran	sitional	TANF
\$40,000		_									
\$35,000											
\$30,000											
\$25,000											
\$20,000											
\$15,000											
\$10,000											
\$5,000											
\$-											
	25	26	27	28	29	30	31	32	33	34	35



Note: TANF and Adult Medicaid loss occurs before \$6,000 in MS